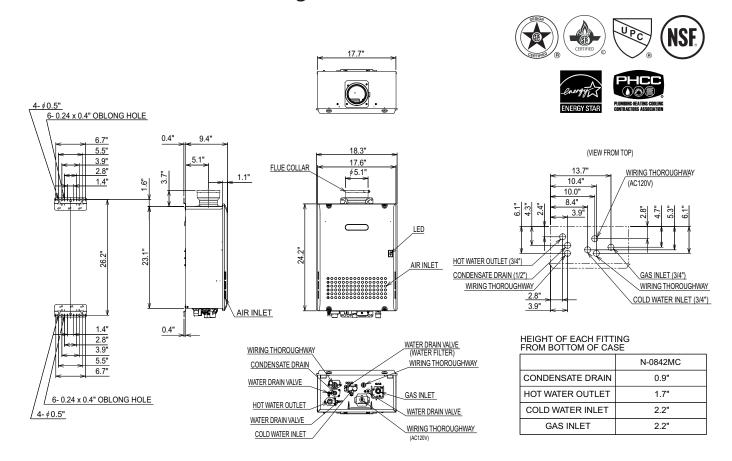


Model N-0842MC Condensing Tankless Water Heater

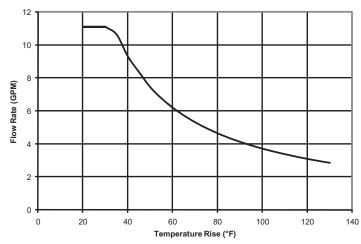


* This model is eligible for the Federal tax credit of up to 30% of the water heater and installation costs (up to \$1,500) when installed in a residence between 1/1/2009 through 12/31/2010.

ltem		Specification				
Model Name		N-0842MC				
Туре	Installation	Indoor/Outdoor, Wall Hung				
	Air Supply/Exhaust	Power Vented, 4" Flue (PVC/CPVC Only)				
Ignition		Direct Ignition				
Operating Water Pressure		15 - 150 PSI				
Minimum Flow Rate		0.5 GPM				
Gas Supply Pressure		NG : 4.0" - 10.5" LP : 8.0" - 14.0"				
Dimensions		24.2"(Height) x 18.3"(Width) x 9.4"(Depth)				
Weight		74 (pounds)				
Water Holding Capacity		0.5 Gallon				
Connection Sizes	Water Inlet	3/4"				
	Hot Water Outlet	3/4"				
	Gas Inlet	3/4"				
	Condensate Drain	1/2"				
Power	Supply	120 VAC (60Hz)				
	Consumption	NG: 106W LP: 109W Freeze Prevention 213W				
Material	Casing	Zincified Steel Plate/Polyester Coating				
	Flue Collar	Stainless Steel				
	Heat Exchangers	Copper Sheeting, Copper Tubing (Primary), Stainless Steel (Secondary)				
Safety Devices		Flame Rod, Thermal Fuse, Lightning Protection Device (ZNR), Overheat Prevention Device,				
		Freezing Prevention Device, Fan Rotation Detector, Neutralizer Overfill Sensor				
Included Accessories		Remote Controller, Remote Controller Cord, Anchoring Screws, Condensate Neutralizer, 4" PVC/CPVC Adapter				
Optional Accessories		Isolation Valves (#IK-WV-4), Outdoor Vent Cap (#VC-4C), Birdscreen (#VT4-PVCS), Remote Controller Outdoor Junction Box (#RC-OJB), ScaleShield (#SS-HB-1), Quick-Connect Cable (#QC-1M), Multi-System Controller (#SC-201-6M, -12M, -24M), Pipe Cover (#PC-3S)				

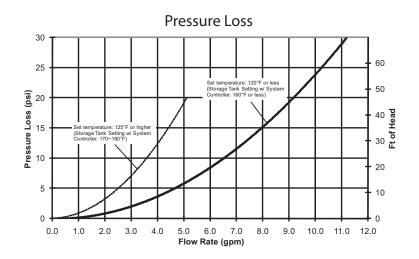
Model N-0842MC Product Performance





Temperature Rise (°F)	20	30	40	45	50	60	70	80	90	100	110	120	130
Flow Rate (GPM)	11.1	11.1	9.3	8.4	7.4	6.2	5.3	4.6	4.1	3.7	3.4	3.1	2.9

^{*}For peak flow rates in shaded areas, contact Noritz for proper setting.



Item		Maximum Performance	Minimum Performance			
Gas	NG	199,900 btuh	11,000 btuh			
Consumption	LP	199,900 btuh	11,000 btuh			
Thermal Efficiency		93%				
Energy Factor		NG: 0.91 LP: 0.93				
	35°F Rise	10.6 Gal/min.				
Hot Water Capacity	45°F Rise	8.4 Gal/min.				
	77°F Rise	4.8 Gal/min.				
	100°F Rise	3.7 Gal/min.				
Capacity Range		0.5 - 11.1 Gal/min.				
Temperature Settings		100-150°F (In 5°F intervals) ,160, 170, 180°F (14 Options)				
Default Temperature Options		120, 130, 140, 180°F (Default is 120°F)				
Features		Quick-Connect (2 units), Multi-System (Up to 24 units), Pump Control, Temperature Lockout,				
		High Elevation Adjustment				
Warranty		12/5- Residential, 3/5- Commercial or Circulation Use				
Approvals		CSA, UPC, NSF, Low NOx Approved By SCAQMD				

Noritz America reserves the right to discontinue, or change at any time, the designs and/or specifications of its products without notice.