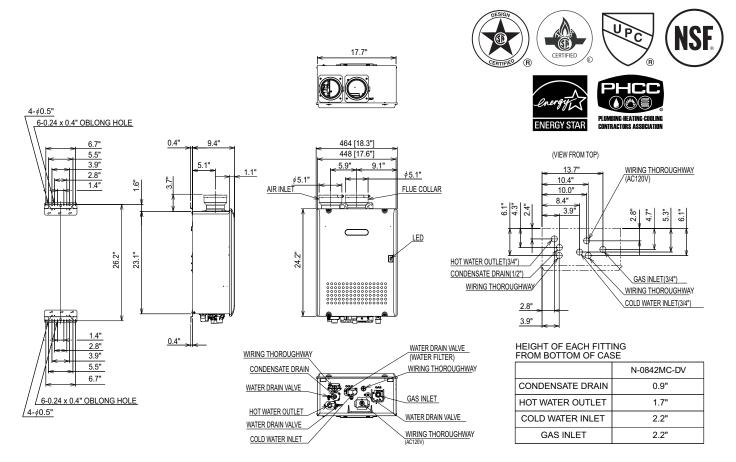


Model N-0842MC-DV Condensing Tankless Water Heater

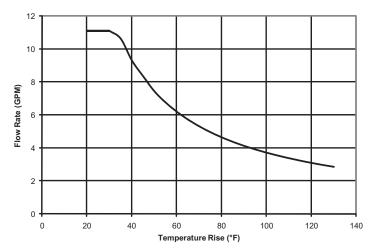


*This model is eligible for the Federal tax credit of up to 30% of the water heater and installation costs (up to \$1,500) when installed in a residence between 1/1/2009 through 12/31/2010.

ltem		Specification			
Model Name		N-0842MC-DV			
Туре	Installation	Indoor, Wall Hung			
	Air Supply/Exhaust	Direct Vent (Sealed Combustion), 4" Intake and Exhaust (PVC/CPVC Only)			
Ignition		Direct Ignition			
Operating Water Pressure		15 - 150 PSI			
Minimum Flow Rate		0.5 GPM			
Gas Supply Pressure		NG: 4.0" - 10.5" LP: 8.0" - 14.0"			
Dimensions		24.4"(Height) x 18.4"(Width) x 9.4"(Depth)			
Weight		74 (pounds)			
Water Holding Capacity		0.5 Gallon			
Connection Sizes	Water Inlet	3/4"			
	Hot Water Outlet	3/4"			
	Gas Inlet	3/4"			
	Condensate Drain	1/2"			
Power	Supply	120 VAC (60Hz)			
	Consumption	NG: 115W LP: 120W Freeze Prevention 213W			
Material	Casing	Zincified Steel Plate/Polyester Coating			
	Flue Collar	Stainless Steel			
	Heat Exchanger	Copper Sheeting, Copper Tubing (Primary), Stainless Steel (Secondary)			
Safety Devices		Flame Rod, Thermal Fuse, Lightning Protection Device (ZNR), Overheat Prevention Device,			
		Freezing Prevention Device, Fan Rotation Detector, Neutralizer Overfill Sensor			
Included Accessories		Remote Controller, Remote Controller Cord, Anchoring Screws, Condensate Neutralizer, 4" PVC/CPVC Adapter			
Optional Accessories		Isolation Valves (#IK-WV-4), ScaleShield (#SS-HB-1), Quick-Connect Cable (#QC-1M), Multi-System Controller (#SC-201-6M, -12M, -24M), Birdscreen (#VT4-PVCS), Pipe Cover (#PC-3S)			

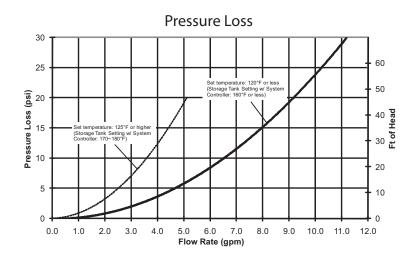
Model N-0842MC-DV Product Performance





Temperature Rise (°F)	20	30	40	45	50	60	70	80	90	100	110	120	130
Flow Rate (GPM)	11.1	11.1	9.3	8.4	7.4	6.2	5.3	4.6	4.1	3.7	3.4	3.1	2.9

^{*}For peak flow rates in shaded areas, contact Noritz for proper setting.



Item		Maximum Performance	Minimum Performance				
Gas	NG	199,900 btuh	11,000 btuh				
Consumption	LP	199,900 btuh	11,000 btuh				
Thermal Efficiency		NG: 93.3% LP: 93.9%					
Energy Factor		NG: 0.92 LP: 0.94					
	35°F Rise	10.6 Gal/min.					
Hot Water Capacity	45°F Rise	8.4 Gal/min.					
	77°F Rise	4.8 Gal/min.					
	100°F Rise	3.7 Gal/min.					
Capacity Range		0.5 - 11.1 Gal/min.					
Temperature Settings		100-150°F (In 5°F intervals) ,160, 170, 180°F (14 Options)					
Default Temperature Options		120, 130, 140, 180°F (Default is 120°F)					
Features		Quick-Connect (2 units), Multi-System (Up to 24 units), Pump Control, Temperature Lockout,					
		High Elevation Adjustment					
Warranty		12/5- Residential, 3/5- Commercial or Circulation Use					
Approvals		CSA, UPC, NSF, Low NOx Approved By SCAQMD, Suitable for Installation in a Manufactured (Mobile) Home					

Noritz America reserves the right to discontinue, or change at any time, the designs and/or specifications of its products without notice.