The new degree of comfort.™

Rheem *Classic*[®] *Plus Super Quiet 80*[™] Downflow Gas Furnace



RGLT- Series

80% A.F.U.E.† Input Rates 75,000 to 125,000 kBTU











†A.F.U.E. (Annual Fuel Utilization Efficiency) calculated in accordance with Department of Energy test procedures.

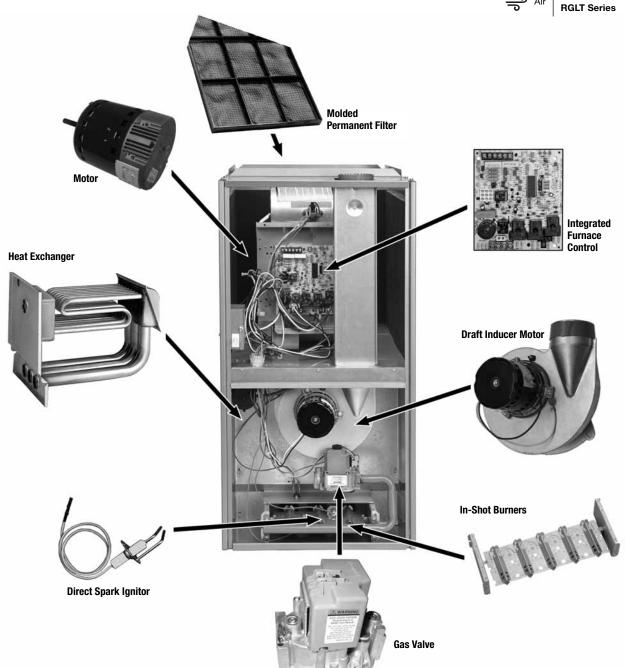
- The Rheem Classic® Plus Super Quiet 80™ line of downflow gas furnaces is designed for installation in closets, alcoves, utility rooms, or attics. The design is certified by CSA International.
- Innovative design results in reliable, efficient operation at sound levels which provide distinct competitive advantage.
- Patented heat exchanger, constructed of aluminized steel for the maximum in corrosion resistance and thermal fatigue reliability.
- Low profile "34 inch" [864 mm] design is lighter and easier to handle, and leaves room for optional equipment.
- Left or right side gas and electric inlet connections with quick, simple change.
- Direct Spark ignition.

- Integrated board with humidifier and electronic air cleaner hookups.
- Insulated blower compartment helps to reduce jacket loss and noise.
- Pre-paint galvanized steel cabinet.
- Molded permanent filter.
- Grab-holes in doors to aid in easy door removal and replacement.
- ECM X-13 Blower Motor.
- A variety of cooling coils and plenums designed to use with Rheem Classic[®] Plus Super Quiet 80[™] gas furnaces are available as optional accessories.



TABLE OF CONTENTS

Standard & Optional Equipment	3
Model Features/Physical Data & Specifications	
Model Number Identification	5
Dimensional Data	6
Blower Performance Data	7
Accessories	8
Limited Warranty	a



STANDARD EQUIPMENT

Completely assembled and wired; induced draft; pressure switch; redundant main gas control; blower compartment door safety switch; solid state time on/time off blower control; limit control; manual shut-off valve, pressure regulator for natural and L.P. (propane) gas; transformer; direct drive multi-speed blower with Regal Beloit X-13 Motor. Furnaces are equipped with cooling/heating relay and transformer (40VA) ready for air conditioning applications. (Please note: a thermostat is not included as standard equipment.) Flame sensor diagnostics; on-board twinning; fused-protection (secondary), 3rd speed option for continuous fan; common heat/cool terminal.

THIS FURNACE IS NOT APPROVED OR RECOMMENDED FOR USE IN MOBILE HOMES

OPTIONAL EQUIPMENT

NOTE: Furnace is not listed for use with fuels other than natural or L.P. (propane) gas.

The complete terms of limited and other warranties are available at our sales office, or through local installer.

All models can be converted by a qualified Rheem distributor or local service dealer to use L.P. (propane) gas without changing burners. Factory approved kits must be used to convert from natural to L.P. (propane) gas and may be ordered as optional accessories from a Rheem parts distributor.

For L.P. (propane) operation, refer to Conversion Kit Index Form. NOTE: For natural and L.P. (propane) gas models, direct spark

ignition is 100% lockout type.

Model Features

- Innovative design results in reliable, efficient operation at sound levels which provide distinct competitive advantage.
- Patented heat exchanger, constructed of aluminized steel for the maximum in corrosion resistance and thermal fatigue reliability.
- Low profile "34 inch" [864 mm] design is lighter and easier to handle, and leaves room for optional equipment.
- Left or right side gas and electric inlet connections with quick, simple change.
- Direct Spark ignition.

- Integrated board with humidifier and electronic air cleaner hookups.
- Insulated blower compartment helps to reduce jacket loss and noise.
- · Pre-paint galvanized steel cabinet.
- Molded permanent filter.
- Grab-holes in doors to aid in easy door removal and replacement.
- ECM X-13 Blower Motor.

Physical Data and Specifications U.S. and Canadian Models

MODEL NUMBERS	07EAMKR	07EBRQR	10EBRMR	12EARMR
RGLT- SERIES	07NAMKR	07NBRQR	10NBRMR	12Narmr
Input	75,000	75,000	100,000	125,000
in BTU's/Hr [kW] ②	[22]	[22]	[29]	[37]
Heating Capacity	60,000	60,000	81,000	99,000
in BTU's/Hr [kW] ①	[18]	[18]	[24]	[29]
High Altitude Input	67,500	67,500	90,000	112,500
in BTU's/Hr [kW]*	[20]	[20]	[26]	[33]
High Altitude Output Capacity in BTU's/Hr [kW]*	53,500	53,500	72,500	89,000
	[16]	[16]	[21]	[26.1]
Heat Ext. Static Pressure	0.12	0.12	0.15	0.2
in "wc [kPa]	[0.029]	[0.029]	[0.037]	[0.05]
Blower (D x W) in inches [mm]	11 x 7	11 x 10	11 x 10	11 x 10
	[279 x 178]	[279 x 254]	[279 x 254]	[279 x 254]
Motor H.PSpeeds -	1/2hp, 5spd,	1hp, 5spd,	1hp, 5spd,	1hp, 5spd,
Type [W]	X-13 [373]	X-13 [746]	X-13 [746]	X-13 [746]
Motor Full Load Amps	6.8	10.9	10.9	10.9
Heating Speed (factory setting)	MED-HIGH	MED	MED-HIGH	MED-HIGH
Cooling Speed (factory setting)	HIGH	HIGH	HIGH	HIGH
Cooling in CFM [L/s] @ 0.5"wc	1200	2000	2000	2000
[0.12 kPa] E.S.P. (nominal)	[566]	[944]	[944]	[944]
Rated E.S.P.	0.5	0.5	0.5	0.5
in "wc [kPa]	[0.12]	[0.12]	[0.12]	[0.12]
Temperature Rise Range in °F [°C]	30-60	25-55	30-60	35-65
	[17-33]	[13.9-30.6]	[17-33]	[19.4-36.1]
Max Outlet Air	165	165	190	185
in °F [°C]	[73.8]	[73.8]	[87.7]	[85.0]
Standard Filter Dimensions in inches [mm]	12 x 20	14 x 20	14 x 20	14 x 20
	[305 x 508]	[356 x 508]	[356 x 508]	[356 x 508]
Approx. Shipping Weight in Lbs. [kg]	105	120	120	140
	[48]	[54]	[54]	[63]
Return Air Cabinets (Opt.)	C17B	C21B	C21B	C24B
RXGR-?? Filter Size	(2) 12 x 16	(2) 20 x 16	(2) 20 x 16	(2) 24 x 16
in inches [mm]	[305 x 406]	[508 x 406]	[508 x 406]	[610 x 406]
AFUE - Electronic Ignition Modules ①	80.0%	80.0%	80.0%	80.0%

NOTES: All models are 115VAC, 60HZ, Single Phase. Gas connection size for all models is 1/2" [12.7 mm] N.P.T.



① In accordance with D.O.E. test procedures.

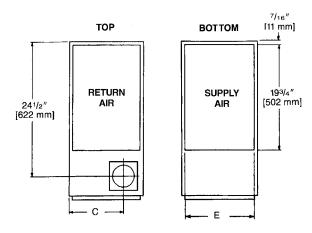
² See Conversion Kit Index Form for high altitude derate in U.S. applications. For Canadian applications, reference the furnace installation instructions.

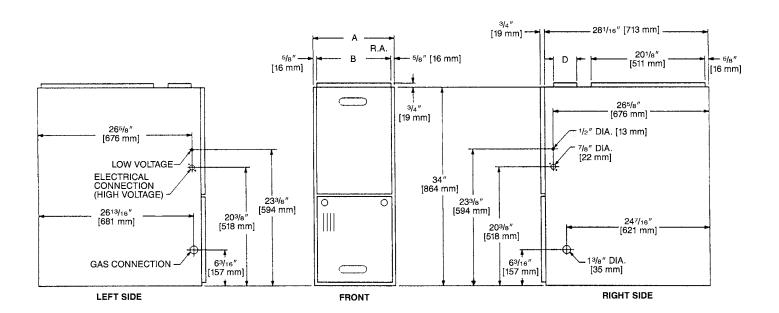
^{*} Data references Canadian applications only.

Model Number Identification—Downflow Models

R	G	L	<u>T</u>		07E		A	M	K	R
Rheem	Gas Furnace	Downflow	Design Series	Elec <u>Igni</u> 07 10 12	tric NO _X tion Model E 07N E 10N	ut Designation	Variations A = Std. Cabinet B = Wide Cabinet	Blower Designation M = 11 x 7 [279 x 178 mm] R = 11 x 10 [279 x 254 mm]	Heating & Cooling Designation K = 600-1200 CFM [283 x 566 L/s] Q = 1000-1600 CFM [472 x 755 L/s] M = 1200-2000 CFM [566 x 944 L/s]	Fuel Type R = Natural Gas, U.S. and Canadian Standard Furnace







Dimensional Data

MODEL						REDUCED CLEARANCES (IN.) [mm]						
RGLT- SERIES	A	В	С	D	E	LEFT SIDE	RIGHT SIDE	BACK	ТОР	FRONT	VENT	SHIP. WGTS. (LBS.) [kg]
07 (A)	17 ¹ / ₂ [445]	16 ¹¹ /32 [415]	12 ¹ /8 [308]	1	16 ⁵ /8 [422]	0	3 ②	0	1 [25]	3 [76]	6 [152] ③	105 [47.6]
07 (B)	21 [533]	19 ²⁷ /32 [504]	13 ⁷ /8 [352]	1	201/8 [511]	0	0	0	1 [25]	3 [76]	6 [152] ③	120 [54.4]
10	21 [533]	19 ²⁷ /32 [504]	13 ⁷ /8 [352]	1	20 ¹ /8 [511]	0	0	0	1 [25]	3 [76]	6 [152] ③	120 [54.4]
12	241/2 [622]	2311/32 [593]	155/8 [397]	1	235/8 [600]	0	0	0	1 [25]	3 [76]	6 [152] ③	140 [63.5]

NOTES: ① May require a 3" [76 mm] to 4" [102 mm] or 3" [76 mm] to 5" [127 mm] adapter.

- 2 May be 0" [0 mm] with type B vent.
 3 May be 1" [25 mm] with type B vent.

Furnaces must be vented in accordance with the National Fuel Gas Code, ANSI Z223.1 and/or Can/CGA-B149 Installation Codes and in accordance with local codes.

Blower Performance Data

MODEL NUMBER RGLT-	BLOWER SIZE in INCHES	MOTOR H.P.	BLOWER SPEEDS	WIRE COLOR	MOTOR OUTPUT EXTERNAL STATIC PRESSURE INCHES [kPa] WATER COLUMN						N
SERIES	[mm] (D x L)	[W]			NUMBER	.1 [.02]	.2 [.05]	.3 [.07]	.5 [.12]	.6 [.15]	.8 [2.0]
07EAMKR, 07NAMKR	11 x 7 [279 x 178]	1/2 [373]	LOW MED-LO MED MED-HI* HIGH	RED YELLOW PURPLE BLUE* BLACK	1 2 3 4* 5	916 [432] 993 [468] 1205 [568] 1367 [645] 1475 [696]	803 [379] 952 [449] 1158 [546] 1333 [629] 1444 [681]	669 [315] 910 [429] 1124 [530] 1300 [613] 1416 [668]	561 [264] 827 [390] 1056 [498] 1236 [583] 1354 [639]	504 [237] 793 [374] 1024 [483] 1203 [567] 1329 [627]	421 [198] 706 [333] 950 [448] 1140 [538] 1264 [596]
07EBRQR, 07NBRQR	11 x 10 [279 x 254]	1 [746]	LOW MED-LO MED* MED-HI HIGH	RED YELLOW PURPLE* BLUE BLACK	1 2 3* 4 5	1198 [565] 1411 [665] 1608 [758] 1918 [905] 2122 [1001]	1105 [521] 1358 [640] 1564 [738] 1877 [885] 2083 [983]	1093 [515] 1317 [621] 1529 [721] 1840 [868] 2054 [969]	931 [439] 1227 [579] 1451 [684] 1767 [834] 1977 [933]	901 [425] 1196 [564] 1416 [668] 1706 [805] 1945 [918]	791 [373] 1093 [515] 1340 [632] 1636 [772] 1874 [884]
10EBRMR, 10NBRMR	11 x 10 [279 x 254]	1 [746]	LOW MED-LO MED MED-HI* HIGH	RED YELLOW PURPLE BLUE* BLACK	1 2 3 4* 5	1240 [585] 1405 [663] 1600 [755] 1903 [898] 2072 [977]	1120 [528] 1364 [643] 1561 [736] 1877 [885] 2028 [957]	1073 [506] 1317 [621] 1526 [720] 1833 [865] 2006 [946]	974 [459] 1232 [581] 1445 [682] 1766 [833] 1940 [915]	917 [432] 1181 [557] 1403 [662] 1711 [807] 1908 [900]	799 [377] 1083 [511] 1325 [625] 1631 [769] 1840 [868]
12EARMR, 12NARMR	11 x 10 [279 x 254]	1 [746]	LOW MED-LO MED MED-HI* HIGH	RED YELLOW PURPLE BLUE* BLACK	1 2 3 4* 5	1225 [578] 1302 [614] 1553 [733] 1902 [897] 2403 [1134]	1073 [506] 1240 [585] 1503 [709] 1859 [877] 2369 [1118]	988 [466] 1191 [562] 1455 [686] 1822 [859] 2332 [1100]	864 [407] 1074 [506] 1370 [646] 1722 [812] 2246 [1060]	795 [375] 1027 [484] 1313 [619] 1686 [795] 2190 [1033]	697 [328] 932 [439] 1237 [583] 1602 [756] 2059 [971]

NOTES: * = FACTORY HEATING SPEED

= NOT TO BE USED AS HEATING SPEED

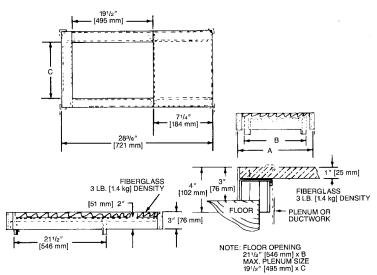


DOWNFLOW WARNING: Unit design is certified for installation on non-combustible floor. A special factory supplied combustible floor sub-base is required when installing on a combustible floor. Failure to install the sub-base may result in fire, property damage and personal injury.

COMBUSTIBLE FLOOR BASE DIMENSIONS

COMBUSTIBLE FLOOR BASE	USE WITH Furnace Sizes	A IN. [mm]	B IN. [mm]	C IN. [mm]
RXGC-B17	RGLT-07B	18 [457]	163/4 [425]	143/4 [451]
RXGC-B21	RGLT-10 & RGLT-07B	211/2 [546]	201/4 [514]	181/4 [464]
RXGC-B24	RGLT-12	25 [635]	233/4 [603]	213/4 [552]

[] Designates Metric Conversions



RXPF-F01 and F02

FOSSIL FUEL KITS—are for use with Rheem Heat Pumps and *Classic® Plus Super Quiet 80™* warm air furnaces. The RXPF-F02 meets TVA requirements.

RXGF-CC*

FILTER RACK—Downflow top return mount. **NOTE:** Filter racks are shipped without filters.

*Filters available through PROSTOCK ®.

FOR HIGH ALTITUDES:

HIGH ALTITUDE OPTION CODE: U.S. & Canada -

None required for high altitudes.

HIGH ALTITUDE CONVERSION KITS: U.S. & Canada -

None required for high altitudes.

80+ HIGH ALTITUDE INSTRUCTIONS

Caution: Always follow National Fuel Gas Code (NFGC) guidelines when converting for high altitudes.

High altitude option codes are not required for these models. However, the burner orifice size needs to be recalculated and verified at elevations above 2000 ft. See Installation Instructions for more information.

NOTE: For Canadian installations only, an optional derate (manifold gas pressure reduction) method may be used to adjust the furnace for altitude. See Installation Instructions for more information. This optional method may NOT be used for U.S. installations.

GENERAL TERMS OF LIMITED WARRANTY*

Rheem will furnish a replacement for any part of this product which fails in normal use and service within the applicable period stated, in accordance with the terms of the limited warranty.

*For complete details of the Limited and Conditional Warranties, including applicable terms and conditions, contact your local contractor or the Manufacturer for a copy of the product warranty certificate.

Conditional Parts* (Registration Required)Ten (10) Years Heat ExchangerTwenty (20) Years



In keeping with its policy of continuous progress and product improvement, Rheem reserves the right to make changes without notice.

