

The new degree of comfort.™

Rheem *Prestige Series*[™] Modulating Horizontal Gas Furnace equipped with the *Comfort Control*² *System*

RGJF- Series

Up to 94.8% A.F.U.E.† Input Rates from 60 to 120 kBTU [17.58 to 35.16 kW] With Contour Comfort Control®



†A.F.U.E. (Annual Fuel Utilization Efficiency) calculated in accordance with Department of Energy test procedures.



- The Rheem *Prestige Series*[™] High Efficiency line of horizontal gas furnaces are designed for utility rooms, closets, or alcoves, attics or crawl spaces. The design is certified by CSA.
- The Comfort Control² System[™] provides over 28 on-board diagnostics and fault history codes by detecting system and electrical problems. "Call for Service" alert notification is sent to the thermostat to alert the homeowner of required service.
- Serial Communication Enhanced When installed with a Serial Communicating Condensing Unit and user interface control (RHC-TST550CMMS) 500 Series thermostat this unit offers 4 or 2 wire installation, auto-configuration, and diagnostic messaging with full communicating capability.
- Heat exchanger is constructed of all stainless steel for maximum corrosion resistance and thermal fatigue reliability.
- Modulating Function: when used with a modulating thermostat, modulation rate between 40% and 100% of total capacity.
- Two-stage Function: when used with a two-stage thermostat, furnace operates at 40% on first stage, and stages up to 65%, then 100% for second stage.
- Multistage Function: when used with a single-stage thermostat, furnace functions as a three stage furnace operating at 40%, 65% and 100% of total capacity.

- Reduced firing rates, electrically efficient ECM2+ motor, and solid doors provide the ultimate in quiet operation.
- Low speed constant fan.
- · Constant temperature rise for superior comfort.
- Dual Seven segment LED for system diagnostics.
- Diagnostic history for troubleshooting.
- Two-speed induced draft motor.
- Direct spark ignition with remote sense.
- Top electrical connections.
- Optional indoor or outdoor combustion air.
- All models comply with Department of Energy test procedures for 2% or less electrical efficiency ratings.
- A variety of cooling coils and plenums designed to use with the Rheem *Prestige Series*[™] gas furnaces are available as optional accessories.

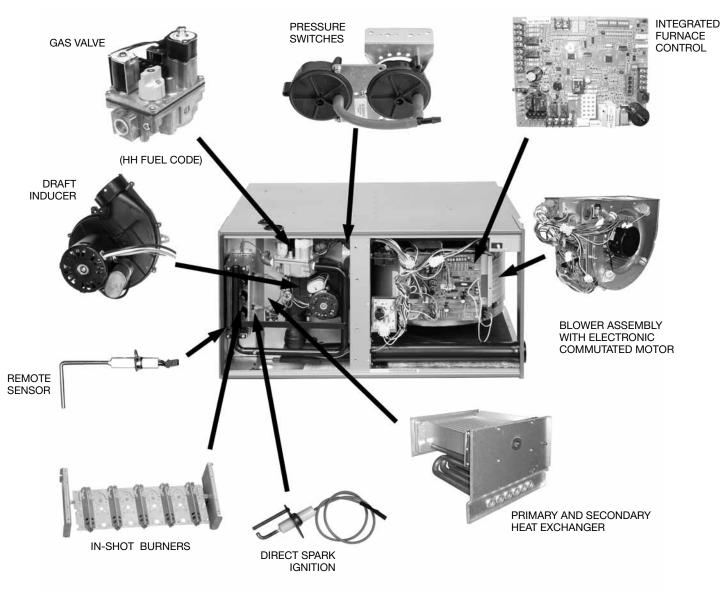


TABLE OF CONTENTS

3
4
5
6
7
8
9
10



Standard & Optional Equipment **RGJF Series**



STANDARD EQUIPMENT

Completely assembled and wired; heat exchanger; primary: 409 and aluminized 409 stainless steel, secondary: 29-4C stainless steel; induced draft; pressure switches; redundant modulating main gas control; blower compartment door safety switch; solid state time on/off blower control; limit controls; manual shut-off valve; 100% safety lock out; cool fan off delay; one hour automatic retry; power and self-test diagnostics; flame sense current diagnostics; electronic air cleaner connections; humidifier connections; humidifier on/off delay, dehumidification connection; low speed continuous fan option; transformer; direct drive, ECM variable speed blower motor. (Please note: a thermostat is not included as standard equipment. See "Accessories").

OPTIONAL EQUIPMENT

NOTE: Furnace is not listed for use with fuels other than natural or L.P. (propane) gas.

All models can be converted by a qualified distributor or local service dealer to use L.P. (propane) gas without changing burners. Factory approved kits must

be used to convert from natural to L.P. (propane) gas and may be ordered as optional accessories from a parts distributor.


For L.P. (propane) operation, refer to Conversion Kit Index Form. Fossil Fuel Kits for use with heat pumps.

WARNING THIS FURNACE IS NOT APPROVED OR RECOMMENDED FOR USE IN MOBILE HOMES



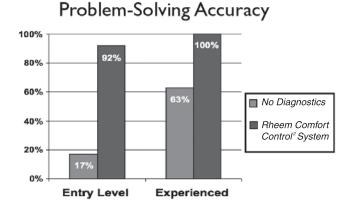
The Comfort Control² System[™] Features:

- The Rheem Dual 7-Segment LED Display easily shows system operating status codes and diagnostic codes.
- The Status Indication System Diagnostics feature thermostat communication capability and built-in diagnostics. The thermostat communication capability and alerts the homeowner to any necessary service requirements. Faster, more accurate service is provided by the builtin diagnostics, by providing



the HVAC professional with dependable information.

- The fault recall feature will allow for the last six faultcodes to be displayed, and will retain these codes even if power failure occurs.
- In order to save time and money, replacement automotive style fuses can be utilized instead of replacing the entire control board.



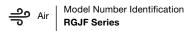
Model Features:

- The Comfort Control² System[™] provides over 28 on-board diagnostics and fault history codes by detecting system and electrical problems. "Call for Service" alert notification is sent to the thermostat to alert the homeowner of required service.
- Serial Communication Enhanced When installed with a Serial Communicating Condensing Unit and user interface control (RHC-TST550CMMS) 500 Series thermostat this unit offers 4 or 2 wire installation, auto-configuration, and diagnostic messaging with full communicating capability.
- Heat exchanger is constructed of all stainless steel for maximum corrosion resistance and thermal fatigue reliability.
- Modulating Function: when used with a modulating thermostat, modulation rate between 40% and 100% of total capacity.
- Two-stage Function: when used with a two-stage thermostat, furnace operates at 40% on first stage, and stages up to 65%, then 100% for second stage.
- Multistage Function: when used with a single-stage thermostat, furnace functions as a three stage furnace operating at 40%, 65% and 100% of total capacity.

- Reduced firing rates, electrically efficient ECM2+ motor, and solid doors provide the ultimate in quiet operation.
- Low speed constant fan.
- Constant temperature rise for superior comfort.
- Dual Seven segment LED for system diagnostics.
- Diagnostic history for troubleshooting.
- Two-speed induced draft motor.
- Direct spark ignition with remote sense.
- Top electrical connections.
- · Optional indoor or outdoor combustion air.
- All models comply with Department of Energy test procedures for 2% or less electrical efficiency ratings.
- A variety of cooling coils and plenums designed to use with the Rheem Prestige Series[™] gas furnaces are available as optional accessories.

Physical Data and Specifications—Horizontal Models

MODEL NUMBERS	RGJF-06EMCK	RGJF-07EMCK	RGJF-09EZCM	RGJF-10EZCM	RGJF-12ERCM
INPUT-MAXIMUM (BTU/HR) [kW]	60,000 [17.58]	75,000 [21.98]	90,000 [26.38]	105,000 [30.77]	120,000 [35.17]
HEATING CAPACITY-MAXIMUM [kW]	54,720 [16.03]	69,000 [20.22]	83,160 [24.37]	95,865 [28.09]	110,880 [32.49]
INPUT-MINIMUM (BTU/HR) [kW]	24,000 [7.03]	30,000 [8.79]	36,000 [10.55]	42,000 [12.31]	48,000 [14.07]
HEATING CAPACITY-MINIMUM [kW]	21,888 [6.41]	27,600 [8.09]	33,264 [9.75]	38,346 [11.24]	44,352 [12.99]
HEATING EXT. STATIC PRESSURE [kPa]	0.12 [.029]	0.12 [.029]	0.15 [.037]	0.20 [.049]	0.20 [.049]
BLOWER (D X W IN.) [mm]	11 x 7 [279 x 178]	11 x 7 [279 x 178]	12 x 11 [305 x 279]	12 x 11 [305 x 279]	11 x 10 [279 x 254]
ECM MOTOR HP [W]	1/2 [373]	1/2 [373]	1 [746]	1 [746]	1 [746]
UNIT AMPS	8.7	8.7	12.0	12.0	12.0
MAXIMUM OVERCURRENT PROTECTION	15	15	15	15	15
HEATING CFM-MAXIMUM [L/s]	795 [375]	995 [470]	1195 [564]	1395 [658]	1595 [753]
HEATING CFM-MINIMUM [L/s]	320 [151]	430 [203]	515 [243]	600 [283]	685 [323]
COOLING CFM-RANGE [L/s]	600-1200 [283-566]	600-1200 [283-566]	1200-2000 [566-944]	1200-2000 [566-944]	1200-2000 [566-944]
MAXIMUM EXT. STATIC PRESSURE [kPa]	0.80 [0.20]	0.80 [0.20]	0.80 [0.20]	0.80 [0.20]	0.80 [0.20]
TEMPERATURE RISE RANGE °F [°C]	40-70 [22.2-38.9]	40-70 [22.2-38.9]	40-70 [22.2-38.9]	40-70 [22.2-38.9]	40-70 [22.2-38.9]
MAX OUTLET AIR TEMPERATURE °F [°C]	180 [82.2]	180 [82.2]	180 [82.2]	190 [87.8]	195 [90.6]
RETURN AIR CABINETS-RXGR-	C17B	C17B	C21B	C21B	C24B
FILTER SIZE (IN.) [mm] BOTTOM	15 ³ /4 x 25 [400 x 635]	15 ³ /4 x 25 [400 x 635]	19 ¹ /4 x 25 [489 x 635]	19 ¹ /4 x 25 [489 x 635]	22 ³ /4 x 25 [578 x 635]
FILTER SIZE (IN.) [mm] SIDE	15 ³ /4 x 25 [400 x 635]	15 ³ /4 x 25 [400 x 635]	15 ³ /4 x 25 [400 x 635]	15 ³ /4 x 25 [400 x 635]	15 ³ /4 x 25 [400 x 635]
APPROX. SHIPPING WEIGHT (LBS.) [kg]	127 [57.6]	133 [60.3]	158 [71.7]	162 [73.5]	170 [77.1]
AFUE	94.8	93.1	90.2	90.4	91.6



Model Number Identification

<u>R</u>	G	ī	Ē	_	<u>0</u>	7E	M	<u>C</u>	K	<u>s</u>	Option 278
Rheem	Gas Furnace	Horizontal Modulating <i>Prestige</i> <i>Series™</i> 90 Plus Gas Furnace	Design Series F = Communicating	Electric Ignition 06E 07E 09E 10E 12E		g Input nation Input <u>BTU/HR</u> 60,000 [17.6 kW] 75,000 [22.0 kW] 90,000 [26.4 kW] 105,000 [30.7 kW] 120,000 [35.2 kW]	Blower Size $M = 11 \times 7$ [279 x 178 mm] $R = 11 \times 10$ [279 x 254 mm] $Z = 12 \times 11$ [305 x 279 mm]	Variations C = Single/ Multi Zone	Heat/Cool Designation K = 600-1200 CFM [283-566 L/s] M = 1200-2000 CFM [566-944 L/s]		278 = Factory- Supplied High Altitude Conversion Kit (Not Required on 60K BTU Model)

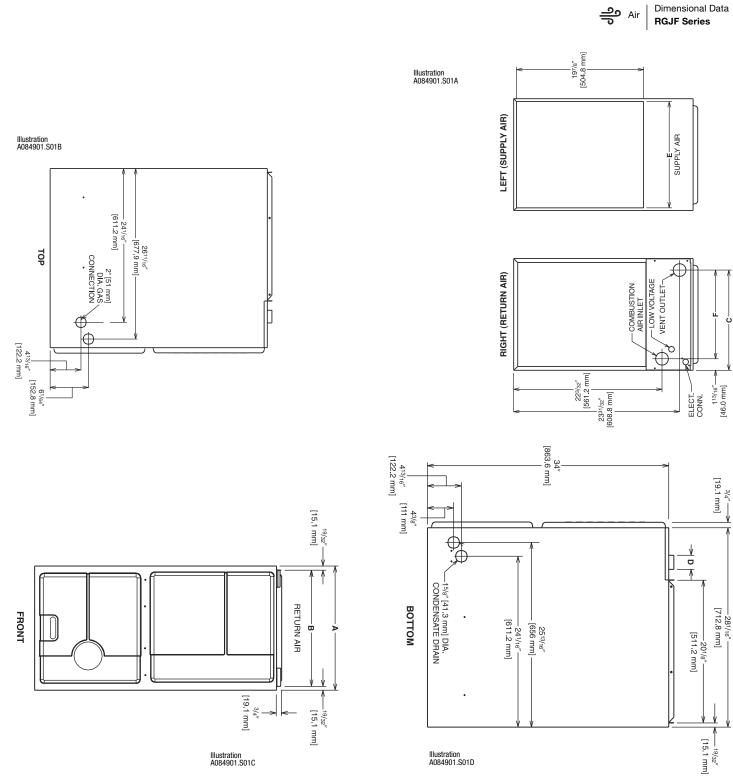



Illustration A084901.S01C

Illustration A084901.S01D

MODEL					LEFT	MINIMUM CLEARANCE (IN.) [mm]						
RGJF-	A	В	C	D	E	F	SIDE	RIGHT SIDE	BACK	ТОР	FRONT	VENT
06	17 ¹ /2 [445]	16 ¹¹ /32 [415]	15 ⁵ /8 [397]	2 [51]	16 ⁵ /8 [422]	13 ⁷ /8 [352]	0	0	0	1 [25]	2 [51]	0
07	17 ¹ /2 [445]	16 ¹¹ /32 [415]	15 ⁵ /8 [397]	2 [51]	16 ⁵ /8 [422]	13 ⁷ /8 [352]	0	0	0	1 [25]	2 [51]	0
09	21 [533]	19 ²⁷ /32 [504]	19 ³ /16 [487]	2 [51]	20 ¹ /8 [511]	17 ³ /8 [441]	0	0	0	1 [25]	2 [51]	0
10	21 [533]	19 ²⁷ /32 [504]	19 ³ /16 [487]	2 [51]	20 ¹ /8 [511]	17 ³ /8 [441]	0	0	0	1 [25]	2 [51]	0
12	241/2 [622]	2311/32 [593]	225/8 [575]	2 [51]	235/8 [600]	207/8 [530]	0	0	0	1 [25]	2 [51]	0

[] Designates Metric Conversions

ے۔ Air



MODEL RGJF-	BLOWER SIZE (D x W) IN. [mm]	ICM Motor H.P. [W]	BLOWER SPEED	CFM [L/s] AIR DELIVERY EXTERNAL STATIC PRESSURE INCHES WATER COLUMN [kPa] 0.1 [.02]-0.8 [.20]
06	11 x 7 [279 x 178]	1/2 [373]	HIGH MED-HI MED LOW	1200 [566] 1000 [472] 800 [378] 600 [283]
07	11 x 7 [279 x 178]	1/2 [373]	HIGH MED-HI MED LOW	1200 [566] 1000 [472] 800 [378] 600 [283]
09	12 x 11 [305 x 279]	1 [746]	HIGH MED-HI MED LOW	2000 [944] 1600 [755] 1400 [661] 1200 [566]
10	12 x 11 [305 x 279]	1 [746]	HIGH MED-HI MED LOW	2000 [944] 1600 [755] 1400 [661] 1200 [566]
12	11 x 10 [279 x 254]	1 [746]	HIGH MED-HI MED LOW	2000 [944] 1600 [755] 1400 [661] 1200 [566]



VENT TERMINATION KITS CONCENTRIC: HORIZONTAL/VERTICAL =

RXGY-E03A (US & Canadian Installations)

HORIZONTAL TWO PIPE: RXGY-D02, RXGY-D03, RXGY-D04 (US Installations)

RXGY-D02A, RXGY-D03A, RXGY-D04A (Canadian Installations)

RXGY-G02 (US Only)

FUEL KIT: Use Modulating Programmable Thermostat (see below) for Dual Fuel/Fossil Fuel Kits.

HORIZONTAL: RXGY-G02

NEUTRALIZER KIT: RXGY-A01

PLENUM DATA FOR "A" COILS

Plenum adapters are required in some instances for use on horizontal applications when plenum and furnace size do not match.

FURNACE WIDTH IN. [mm]	PLENUM WIDTH IN. [mm]	PLENUM ADAPTER UPFLOW	COIL Plenum
171/2 [445]	16 ¹ /4 [413]	RXAA-C186	RXAL-B16BU
171/2 [445]	20 ¹ /4 [514]	RXAA-C173	RXAL-B20BU
171/2 [445]	21 ⁵ /8 [549]	RXAA-C187	RXAL-B21BU
171/2 [445]	25 ¹ /4 [641]	RXAA-C174	RXAL-B25BU
21 [533]	25 ¹ /4 [641]	RXAA-C175	RXAL-B25BU
21 [533]	221/4 [565]	RXAA-C176	RXAL-B22BU
21 [533]	215/8 [549]	RXAA-C188	RXAL-B21BU
241/2 [622]	25 ¹ /4 [641]	RXAA-C177	RXAL-B25BU
241/2 [622]	21 ⁵ /8 [549]	RXAA-C187	RXAL-B21BU

LP KIT: (Available through PROSTOCK[®]) U.S./Canadian = RXGJ-FP07

U.S./Canadian = RXGJ-FP07

THERMOSTATS

RECOMMENDED MODULATING FURNACE THERMOSTAT



RHC-TST550CMMS

- 7 Day 5/1/1 Programmable Modulating/Two Cool Hardwired
- Works in Modulating Furnace and Modulating Furnace Dual Fuel applications (requires optional external sensor)
- Bright, 12 sq. inch touchscreen display
- Keypad lockout option
- Hardwired
- Easy, menu-driven programming
- Audio prompting to ensure program change confirmation
- Intuitive red/blue temperature keys
- Large, easy-to-see characters
- · Available only through professional contractors

*PROGRAMMABLE THERMOSTAT ACCESSORIES:

Adapter Plate = F61-2600 Remote F1451328 and F1451378 Sensor

*Available through PROSTOCK®.

FOR HIGH ALTITUDES:

RGJF HIGH ALTITUDE FIELD CONVERSION KITS:

MODEL	INPUT	HIGH ALTITUDE FIELD CONVERSION KIT NO.
RGJF-06	60,000	None Needed
RGJF-07	75,000	RXGY-F38 (8000 ft. and above only)
RGJF-09*	90,000	RXGY-F39
RGJF-10*	105,000	RXGY-F40
RGJF-12*	120,000	RXGY-F41

*5000 ft. & above only (except where noted).

OPTION CODE FOR HIGH ALTITUDE: None available. Kit must be ordered.

- **NOTE:** High altitude kits do **NOT** include additional burner orifices. If a burner orifice change is necessary, they must be ordered through PROSTOCK[®]. See Installation Instructions for more information.
- CAUTION: Always follow National Fuel Gas Code (NFGC) guidelines when converting furnaces for high altitudes.

For all installations above 2000 ft., the burner orifice size must be recalculated and verified. A burner orifice change may still be required. See Installation Instructions for more information.

Manifold gas pressure reduction methods may **NOT** be used on these models. The only method permitted on modulating furnace models is to recalculate the burner orifice size. See Installation Instructions for more information.



GENERAL TERMS OF LIMITED WARRANTY*

Rheem will furnish a replacement for any part of this product which fails in normal use and service within the applicable period stated, in accordance with the terms of the limited warranty.

*For complete details of the Limited and Conditional Warranties, including applicable terms and conditions, contact your local contractor or the Manufacturer for a copy of the product warranty certificate.

Heat Exchanger	Limited Lifetime
Conditional Unit Replacement Warranty	
(Registration Required)	Limited Lifetime
Parts Warranty	Ten (10) Years





In keeping with its policy of continuous progress and product improvement, Rheem reserves the right to make changes without notice.

Rheem Heating, Cooling & Water Heating • P.O. Box 17010 Fort Smith, Arkansas 72917 • www.rheem.com Rheem Canada Ltd./Ltée • 125 Edgeware Road, Unit 1 Brampton, Ontario • L6Y 0P5